THORNES


<TOM LED 300 1200 840 WH

96666080

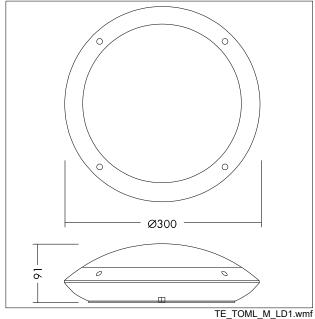
Wall mounted luminaire

Circular IP66 bulkhead. Direct replacement for 2x18W CFL. More than 50% energy savings compared with luminaires with CFL lamps. Frosted diffuser ensuring homogeneous light effect and visual comfort. Piano key terminal for wires up to 2.5mm². Body: ABS, white (RAL 9010)

Diffuser: Polycarbonate Weight: 0.59 kg

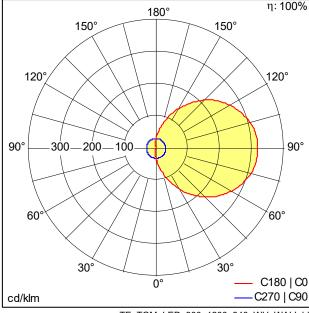


TE_TOM_F_300_WHM.jpg



Light Distribution

Wall - mounted



TE_TOM_LED_300_1200_840_WH_WALL.ldt

• Light Source: LED

• Luminaire luminous flux*: 1200 lm

Luminaire efficacy*: 67 lm/W

Colour Rendering Index min.: 80

• Correlated colour temperature*: 4000 Kelvin

• Chromaticity tolerance (initial MacAdam): 6

 Rated median useful life*: L70 30000 h at 25 °C

Ballast: 1x LED_Con

Luminaire input power*: 18 W Power factor = 0.9

Dimming: Fixed output

All values marked with an * are rated values. Connected electrical load and luminous flux are subject to an initial tolerance of +/- 10%, the most similar colour temperature is subject to an initial tolerance of +/- 150K. Unless stated otherwise, the values apply to an ambient temperature of 25°C.